Evaluations of New Drugs

Vecuronium: A New Nondepolarizing Neuromuscular-Blocking Agent

Clinical Pharmacology, Pharmacokinetics, Cardiovascular Effects and Use in Special Clinical Situations

Ronald D. Miller, M.D.

Vecuronium provides additional flexibility to the clinician using neuromuscular-blocking drugs. Its shorter duration of action, lack of significant cardiovascular effects and lack of dependence on the kidney for elimination provide clinical advantages over, or alternatives to, currently available, nondepolarizing neuromuscular-blocking drugs. (Pharmacotherapy 1984;4:238–47)

OUTLINE

Developmental Chemistry Potency Onset and Duration of Action Cumulative Effects Pharmacokinetics Factors that Influence the Pharmacokinetics of Vecuronium Anesthesia Age Infants and Children The Elderly Succinylcholine Acid-Base Balance Cardiovascular Effects Antagonism Special Clinical Situations Cardiac Surgery and Cardiopulmonary Bypass Obstetrics Renal Disease Liver Disease

Vecuronium (Norcuron, ORG NC45) is one of two new nondepolarizing neuromuscular-blocking drugs that have durations of action between those of succinylocholine and pancuronium; atracurium is the other new agent. Although part of the developmental pharmacology was described previously,^{1,2} the complete clinical pharmacology of vecuronium has not been summarized. Vecuronium is compared with three other neuromuscular blocking drugs — succinylcholine, pancuronium and *d*-tubocurarine.

Developmental Chemistry

Savage et al³ are responsible for the manipulation

From the Departments of Anesthesia and Pharmacology, University of California School of Medicine, San Francisco.

Address reprint requests to Ronald D. Miller, M.D., Department of Anesthesia, S-436, University of California School of Medicine, San Francisco, CA 94143.

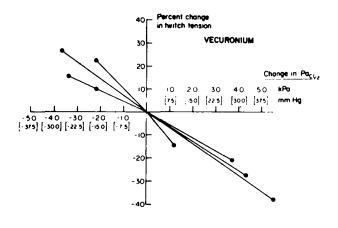


Figure 1. Comparative chemical formulas for pancuronium and vecuronium.

of the steroid nucleus that resulted in the development of many neuromuscular-blocking drugs, the most successful being the bisquaternary pancuronium (figure 1). To provide a nondepolarizing neuromuscular blocker with more rapid onset (which has proven not to be the case with vecuronium) and shorter duration of action than those of pancuronium, the monoquaternary vecuronium was developed. Two nitrogen atoms are required for both neuromuscular blockers to retain potency. Also, the acetylcholine fragments in ring D of both pancuronium and vecuronium make them among the most potent of all the steroid muscle relaxants studied.3 This rigidtrapped fragment probably interacts with the nicotinic cholinergic receptor and must have a low affinity for muscarinic receptors. Also, to provide a blocker with little or no cardiovascular effects, the acetylcholine fragment at ring A in the steroid skeleton was altered. Although both vecuronium and pancuronium are hydrophilic, vecuronium may be slightly more lipophilic because it is a monoquaternary rather than bisquaternary compound. Because of this, vecuronium was predicted to have a different pharmacokinetic and pharmacodynamic profile than pancuronium.3

Potency

The potency of vecuronium is equal to or slightly greater than that of pancuronium; the ratio of their potencies ranges from $1.0-1.74.^{4-11}$ When dose-response curves are constructed, the ED₉₀ or ED₉₅ (dose of neuromuscular blocking drug that depresses twitch tension 90% or 95%) can be derived. This dose usually provides adequate relaxation in an anesthetized patient. However, the ED₉₀ or ED₉₅ varies depending on several factors, including the anes-

thetic and method of peripheral nerve stimulation (e.g., single twitch tension, train-of-four). Thus the ED_{90} ranges from 0.023–0.44 mg·kg⁻¹ for vecuro-nium.^{4, 12}

The method of constructing a dose-response curve alters the conclusions regarding short-acting drugs such as vecuronium more than for longer-acting agents such as pancuronium. The traditional method is to administer a single bolus of neuromuscular-blocking drug and to quantify the resulting neuromuscular blockade. One dose is given to each patient. Another method that requires fewer patients is to determine cumulative dose-response curves. With this method, a small dose of neuromuscularblocking drug is given and the resulting twitch depression observed. When no further change occurs for three or four twitches, an additional dose is given and its effect quantified. Additional doses of neuromuscular-blocking drug are given until twitch height is depressed more than 90%. If three of four doses are given, a complete dose-response curve can be constructed for each patient. For the longer-acting muscle relaxants, such as pancuronium, the singlebolus and cumulative methods of constructing a dose-response curve produced essentially identical results.13 For vecuronium, however, the cumulative dose-response method produced larger ED₉₀ values.^{12, 14} Vecuronium probably has a larger ED₉₀ value when the cumulative method is used because much of the effect of the initial dose has dissipated before the last dose is given.

Onset Time and Duration of Action

The doses of vecuronium that depress twitch height less than 100% have onset times (time from administration of muscle relaxant to its peak effect) ranging from 4–8 minutes (Table 1).^{49, 11, 15–21} Because larger doses depress twitch tension 100%, onset time appears to be shorter. For example, four times the ED₉₅ of vecuronium has an onset time of 1.3 minutes.¹⁷ Despite markedly increasing the dose, vecuronium never has an onset time as short as that of succinylcholine.

Vecuronium has a duration of action (time from vecuronium administration to 90% or 95% recovery of control twitch tension) that is about 50–67%

Dose (mg/kg)	Onset Time (min)	% Depression of Twitch Tension	Duration (min)
0.01	6.7	25	14
0.014	6.3	36	16
0.02	6.0	76	27
0.07	3.8	100	34
0.14	2.8	100	104

From reference 4.

Drug	Renal Function	Half-life– α (min)	Half-life–β (min)	V _{Dss} (ml∕kg)	Clearance (ml/kg/min)
Vecuronium	Normal	8.5	80	194	3.0
Vecuronium	Absent	10.5	97	239	2.5
Pancuronium	Normal	20.0	140	260	1.8
Pancuronium	Absent	12.0	257	296	0.8

 Table 2. Comparative Pharmacokinetics of Vecuronium and Pancuronium in Anesthetized

 Humans

Half-life- α = distribution half-life; half-life- β = elimination half-life; $V_{D_{SS}}$ = volume of distribution at steady state. From references 26 and 29.

shorter than that of pancuronium.^{4, 6, 8, 9, 11} For doses depressing twitch tension less than 100%, duration of action is about 15–30 minutes.^{4, 5, 8, 9, 11, 19} When three times the ED_{95} of vecuronium was given, duration of action was 53¹⁹ and 60⁵ minutes. When a smaller dose of pancuronium (two times the ED_{95}) was given, the time from administration of muscle relaxant to only 25% recovery of control twitch tension was over 100 minutes.⁴

It is not surprising that recovery time (time from 25–75% recovery of control twitch tension) was also shorter (30–50%^{4, 6, 9–11, 22}) for vecuronium than for pancuronium; these times ranged from 9–12 minutes for vecuronium.^{4–6, 8, 9, 19, 22}

Cumulative Effects

The term "cumulative effect" is often confusing and misunderstood. Clinically, a lack of cumulative effect usually means that the duration of action of a given dose of neuromuscular-blocking drug does not increase with repetitive doses. Vecuronium has little or no cumulative effect. Fahey et al⁴ administered a given dose of vecuronium to patients and observed its effect. When twitch tension had recovered to 25% of control, the same dose was given with the same duration of action. The same duration of action from repeated doses implies a lack of cumulative effects. Similar results were reported by Buzello and Nöldge.²³

Whether or not a neuromuscular-blocking drug has a cumulative effect can be explained on a kinetic basis. Recovery of neuromuscular function parallels the decrease in plasma concentration. After a single dose of vecuronium or pancuronium, plasma concentration falls rapidly because of redistribution from the central to the peripheral compartment. With subsequent doses, muscle relaxant in the peripheral compartment limits this distribution phase, and the decrease in plasma concentration results from elimination or metabolism. Thus a drug that has a slow rate of elimination, such as pancuronium, has cumulative effects. When a drug has a more rapid rate of elimination, such as vecuronium, little or no cumulative effect occurs.

Pharmacokinetics

Vecuronium has distinct pharmacokinetic properties as compared to currently used nondepolarizing muscle relaxants. For example, unlike pancuronium, metocurine, d-tubocurarine or gallamine, vecuronium does not depend heavily on the kidney for its elimination. Only 10-25% of an injected dose of vecuronium is excreted in the urine,24-26 the predominant route of elimination probably being the bile.24 Although vecuronium should be metabolized into its 3-hydroxy, 17-hydroxy and 3,17-hydroxy metabolites as is pancuronium, only small amounts of these metabolites have been detected by methods such as thin-layer chromatography.²⁵ The precise extent to which vecuronium is metabolized has not been determined, but apparently most of the drug excreted in the urine and bile is unchanged.24.26 Further development of a sensitive assay distinguishing parent compound from its metabolites (e.g., mass spectrometry) may allow determination of the precise amount of vecuronium metabolized. These proposed metabolites have little or no cardiovascular or neuromuscular effects, however, and therefore are of little concern.27.28 In humans, vecuronium has a more rapid clearance (5.2 \pm 0.7 ml·kg⁻¹·min⁻¹; mean \pm SD) and a shorter elimination half-life (71 + 20 min) than pancuronium (1.8 \pm 0.4 ml·kg⁻¹·min⁻¹; 140 \pm 25 min)²⁹ (Table 2). Thus these two characteristics are probably due to rapid hepatic uptake and biliary excretion and probably account for the shorter duration of action of vecuronium.

Factors that Influence the Pharmacokinetics or Pharmacodynamics of Vecuronium

Anesthesia

Anesthetics enhance a nondepolarizing neuromuscular blockade in the following order: nitrous oxide-narcotics < halothane < isoflurane and enflurane.³⁰ The potency of vecuronium appears to be influenced less by the choice and concentration of anesthetic than are the potencies of *d*-tubocurarine and pancuronium. Enflurane and isoflurane augment a *d*-tubocurarine and pancuronium neuromuscular blockade about twice as much as does an equipotent concentration of halothane (Figure 2).³¹⁻³³ For example, the ED₅₀ of *d*-tubocurarine and pancuronium is 1.70 and 0.27 mg/m² respectively, during isoflurane anesthesia, and 5.60 and 0.49 mg/m² respectively, during halothane anesthesia.^{32, 33} In contrast, the augmentation of a vecuronium-induced neuromuscular blockade by enflurane and isoflurane is only 20–30% greater than the augmentation produced by halothane or nitrous oxide-narcotic anesthesia (Figure 2).^{18, 20, 34}

Changes in the end-tidal concentration of inhaled anesthetics also have less influence on neuromuscular blockades produced by vecuronium than those produced by other nondepolarizing neuromuscular blockers. Increasing the maximum anesthetic concentration (MAC) from 1.2 to 2.2 decreases the ED₅₀ of vecuronium 51%, 33% and 18% during enflurane, isoflurane and halothane anesthesia respectively.²⁰ Yet the ED₅₀ of *d*-tubocurarine and pancuronium decreased 62% and 57% respectively, for similar increases in the halothane concentration, and 30% and 70% respectively, for similar increases in the isoflurane concentration.³⁵

The reasons for the potency and duration of action of vecuronium being less influenced by the choice of anesthetic and its dose or concentration are unknown.

Age

Infants and Children

Comparing data from pediatric studies with those from adult studies is sometimes difficult because of different experimental conditions and methods, such as depth of anesthesia, method of nerve stimulation and method of constructing dose-response curves (single-bolus vs cumulative). Despite these limitations, certain conclusions can cautiously be made.

The potency of vecuronium is similar in pediatric and adult patients. During halothane and nitrous oxide anesthesia, the ED₅₀ of vecuronium was 16.5 μ g/ kg in infants (< 1 year), 19.0 μ g/kg for children (1–8 years) and 15.0 μ g/kg for adults (Figure 3).³⁶ Goudsouzian et al³⁷ found ED₅₀ values of 33 μ g/kg and 23 μ g/kg for children (2–9 years) and adolescents (10– 17 years) respectively. The higher values in the latter study may be partly explained by the use of the cumulative method for producing dose-response curves.¹⁴

The duration of a neuromuscular blockade induced by vecuronium (70 μ g/kg) appears to be long-

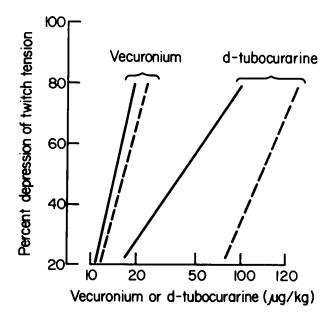


Figure 2. Comparison of dose-response curves of *d*-tubocurarine and vecuronium during isoflurane (____) and halothane (----) anesthesia (1.2 MAC concentration). Note that the difference between halothane and isoflurane is more with *d*-tubocurarine than it is with vecuronium. (Adapted from references 20 and 32).

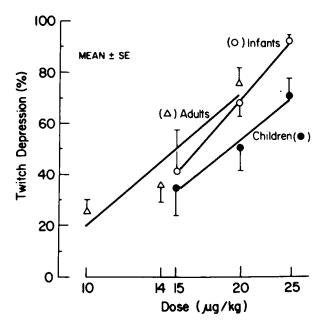


Figure 3. Dose-response curves for vecuronium for three age groups. Values for adults (from reference 4) were obtained under comparable anesthetic conditions. Mean and standard error for twitch depression for each dose are represented by vertical lines. (Reprinted with permission. From reference 36).

er in infants (73 \pm 27 min) than in children (35 \pm 6 min) or adults (53 \pm 7 min).³⁶ Goudsouzian et al³⁷ did not study infants but noted similar durations of action in children and adolescents. The longer duration of action in infants may be explained on a pharmaco-kinetic basis. With a larger volume of distribution in infants, more vecuronium (and *d*-tubocurarine³⁸) would be in the peripheral compartment, inaccessible to the organs of clearance. Also, age-related changes in biliary clearance may account for vecuronium's longer duration of action in infants.

The Elderly

D'Hollander et al³⁹ noted that less vecuronium was required to sustain a steady state of paralysis, and recovery from neuromuscular blockade was longer in elderly (>60 years) than in younger patients. Rupp et al⁴⁰ performed a pharmacokinetic and dynamic study with vecuronium in elderly patients (>70 years). The plasma concentration of vecuronium required to depress twitch height 50% did not change with age. Conversely, plasma clearance and the volume of distribution decreased in the elderly, probably because of decreased extracellular fluid and muscle mass. Elimination half-life did not change, however, suggesting that neuromuscular blockade should not be prolonged in the elderly. This contrasts with the results of d'Hollander et al.³⁹ Obviously, more study is required to define better the influence of age on the neuromuscular blockade produced by vecuronium.

Succinylcholine

Previous administration of succinylcholine probably enhances the neuromuscular blockade from vecuronium.9, 41 As with pancuronium42, 43 and d-tubocurarine,44.45 however, there is lack of agreement among investigators. D'Hollander et al⁴⁶ found that succinylcholine augmented both the magnitude and duration of a vecuronium-induced neuromuscular blockade. This augmentation occurred when vecuronium was given within 30 minutes of succinylcholine administration. Krieg et al⁴¹ noted that vecuronium given after succinylcholine caused 19% greater depression of twitch tension than did vecuronium given without a prior dose of succinylcholine. Yet Fisher and Miller⁴⁷ reported that prior administration of succinylcholine did not alter a vecuronium-induced neuromuscular blockade. Clearly, the response to vecuronium is dependent on the time interval between its administration and that of succinylcholine.

Acid-Base Balance

In cats, Funk et al⁴⁸ demonstrated that acidosis augmented and alkalosis lessened a vecuroniuminduced neuromuscular blockade. In humans, Gencarelli et al⁴⁹ found that the timing of changes in endtidal partial pressure of carbon dioxide (Pco₂) was important as to its influence on vecuronium. During an end-tidal Pco₂ of 25, 41 or 56 mm Hg, neither the magnitude of nor recovery time from a vecuroniuminduced neuromuscular blockade changed. When vecuronium was infused at a constant rate and then the end-tidal Pco_2 was changed, respiratory acidosis augmented and respiratory alkalosis lessened twitch tension (Figure 4). Thus if respiratory acidosis occurs during vecuronium-induced neuromuscular blockade, an augmented and prolonged blockade may result.

Cardiovascular Effects

The two major cardiovascular effects from older nondepolarizing blockers are tachycardia (e.g., pancuronium and gallamine) and hypotension from histamine release (e.g., *d*-tubocurarine and metocurine). In contrast, vecuronium has few or no cardiovascular effects. For example, Booij et al⁵⁰ gave three times the ED₉₀ of vecuronium i.v. to dogs and noted no change in heart rate, blood pressure

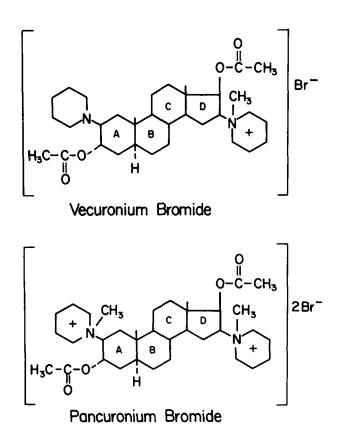


Figure 4. The relationship between acute changes in P_{CO_2} and subsequent changes in twitch tension in patients receiving vecuronium. Each point represents the data for one patient. (Reprinted with permission. From reference 49).

243

and cardiac output. Marshall et al⁵¹ found that doses of vecuronium up to 20 times greater than those required for neuromuscular blockade produced no cardiovascular changes in cats and dogs. Furthermore, the proposed metabolites were essentially free of cardiovascular effects.²⁷ Finally, vecuronium does not release histamine.⁵²

Gregoretti et al⁵³ administered vecuronium 0.1 mg/ kg i.v. to patients anesthetized with enflurane and halothane. The only cardiovascular change was a slight decrease in heart rate (from 76 to 63 b/min) during halothane anesthesia; however, the control heart rate was obtained before both vecuronium and halothane were administered. The authors concluded that when vecuronium is used, its lack of vagolytic activity may allow drug- or reflex-induced bradycardia to occur more easily during surgery and anesthesia. Yet Engbaek et al⁵⁴ found no change in heart rate, arterial blood pressures or systolic time intervals from vecuronium 57 μ g/kg i.v. given to patients also anesthetized with halothane. To test severely vecuronium's apparent lack of cardiovascular effects. Morris et al⁵⁵ gave 0.28 mg/kg (6 to 12 times the ED_{an}) of vecuronium i.v. to patients anesthetized with halothane who were about to undergo coronary artery bypass grafting. Heart rate and arterial blood pressure did not change. Cardiac output decreased 9% and systemic vascular resistance decreased 12%.56 Also, Gencarelli et al56 gave vecuronium 0.10-0.14 mg/kg as an intravenous bolus to three patients undergoing removal of a pheochromocytoma; there were small increases in plasma catecholamine concentrations in blood, but no change in any measured cardiovascular variables.

Antagonism

There have been no reports of difficulty in antagonizing a vecuronium-induced neuromuscular blockade with anticholinesterase drugs. Fahey et al4 found that less neostigmine was required to antagonize a neuromuscular blockade induced by vecuronium than one induced by pancuronium. However, this conclusion was based on data obtained from administration of intermittent boluses of neostigmine. Possibly because a neuromuscular blockade by vecuronium would terminate spontaneously more rapidly than one by pancuronium, less neostigmine would be required with vecuronium. To compensate for the possibility that this pharmacokinetic characteristic would lessen the neostigmine requirement, Gencarelli and Miller⁵⁷ continuously infused either pancuronium or vecuronium and noted no difference in the neostigmine dose required for antagonism. They concluded that vecuronium and pancuronium are effectively and equally (independent of their pharmacokinetics) antagonized by neostigmine. Baird et al58 reported that edrophonium 0.5-1.0 mg/kg i.v. rapidly (i.e., 1-2 min) restored a vecuronium-depressed twitch to within 80% of control height, but that an additional 6-8 minutes were required for complete restoration of neuromuscular function, as judged by the train-of-four.

Special Clinical Situations

Cardiac Surgery and Cardiopulmonary Bypass

Because it has little or no cardiovascular effect, vecuronium may be an appropriate neuromuscularblocking drug for cardiac surgery.⁵⁵ Still, one must question whether it is appropriate to rely on agents with relatively short durations of action for a procedure that requires several hours of paralysis. In other words, why not administer metocurine or pancuronium instead of vecuronium? The duration of action of vecuronium could be extended by giving very large doses. For example, Morris et al⁵⁵ administered 0.28 mg/kg and found the duration of action to be about 174 minutes.⁴ Also, very large doses can be given with no cardiovascular effects.

The lack of cardiovascular effects associated with large doses of vecuronium can be a disadvantage with high-dose fentanyl anesthesia. Pancuronium is commonly used because its vagolytic effect counteracts the tendency of fentanyl to produce bradycardia. Thus when vecuronium is given with high-dose fentanyl anesthesia (especially cardiac anesthesia), heart rate often decreases.⁵⁹

Hypothermia and cardiopulmonary bypass also can affect the amount of vecuronium required for neuromuscular blockade. Buzello et al⁶⁰ compared pancuronium and vecuronium before and after cardiopulmonary bypass. Before bypass, pancuronium acted about two times longer than vecuronium; however, during hypothermic bypass, the durations of action of pancuronium and vecuronium increased 1.8- and 5-fold respectively. Thus during hypothermic bypass, pancuronium and vecuronium had similar durations of action. Consequently, we conclude that hypothermic cardiopulmonary bypass is associated with a marked increase in the duration of neuromuscular blockade from vecuronium.

Obstetrics

Baraka et al61 gave vecuronium 0.05 mg/kg to patients undergoing cesarean section after they had recovered from an initial dose of succinylcholine. The mean duration of neuromuscular blockade was 19 minutes. Furthermore, Apgar scores did not differ for infants delivered before (N = 19) and after vecuronium administration (N = 19). Dailey et al⁶² confirmed that vecuronium has difficulty crossing the placental barrier. Specifically, when a 0.04-mg/kg dose of vecuronium or pancuronium was given to the mother, 8.5-26.4 ng/ml and 12.2-34.2 ng/ml respectively, of drug was found in umbilical cord venous blood. The ratio of the drug concentration in umbilical cord venous blood to that in maternal venous blood was 0.11 for vecuronium and 0.19 for pancuronium. In a similar study, Demetriou et al63 noted a ratio of 0.11 for vecuronium. Finally, plasma clearance of vecuronium is more rapid than that of pancuronium in pregnant patients, probably because of cardiovascular and fluid shifts during pregnancy.⁶² Although the increased clearance rate during pregnancy presumably results in a shorter neuromuscular blockade, this assumption has not been verified.

Renal Disease

Because vecuronium does not depend heavily on the kidney for its elimination, duration of neuromuscular blockade should not be prolonged in patients with renal failure. This conclusion has indeed been confirmed with large doses (0.28 mg/kg)²⁶ (Tables 2 and 3).

Table 3.	Pharmacody	namics of	Vecuronium	(0.14
mg/kg) in	Patients with	and withou	it Renal Fund	tion

Renal Function	Onset Time Duration (min) (min)		Recovery Timeª (min)
Normal	2.1	103	21
Absent	1.8	104	29

From reference 26.

^aDefined as time from 25-75% recovery of twitch tension.

Liver Disease

Vecuronium has a rapid hepatic uptake and is significantly eliminated in the bile; thus one might predict that liver disease would prolong a vecuroniuminduced neuromuscular blockade. After 0.2 mg/kg i.v. was given to patients with cirrhosis, elimination half-life increased from 58 to 84 minutes, and plasma clearance decreased 50%.⁶⁴ Also, the duration of neuromuscular blockade increased from 62 to 130 minutes.⁶⁴ Protein binding of vecuronium was not altered by the presence of cirrhosis.⁶⁵ Thus, the duration of neuromuscular blockade produced by vecuronium will be increased in patients with impaired hepatic function.

Acknowledgments

I would like to thank Susan M.S. Ishida for her editorial help, and Drs. Stephen M. Rupp, Dennis M. Fisher, Roy Cronnelly, Yung J. Sohn, Mark R. Fahey, and Robert B. Morris for their scientific advice in the preparation of this manuscript.

References

- Hilgenberg JC. Comparison of the pharmacology of vecuronium and atracurium with that of other currently available muscle relaxants. Anesth Analg (NY) 1983;62:524–31.
- Bowman WC. New neuromuscular blocking drugs in anesthetic practice. Pharmacy International 1983;4:131–4.

- Savage DS, Sleigh T, Carlyle I. The emergence of Org NC 45, 1-[2β,3α,5α,16β,17β)-3, 17-bis(acetyloxy)-2-(1-piperidinyl)-androstan-16-yl]-1-methylpiperidinium bromide, from the pancuronium series. Br J Anaesth 1980;52(suppl 1):3S–9S.
- Fahey MR, Morris RB, Miller RD, Sohn YJ, Cronnelly R, Gencarelli P. Clinical pharmacology of ORG NC45 (Norcuron[™]): a new nondepolarizing muscle relaxant. Anesthesiology 1981;55:6–11.
- Agoston S, Satt P, Newton D, Bencini A, Boomsma P, Erdmann W. The neuromuscular blocking action of Org NC 45, a new pancuronium derivative, in anaesthetized patients. A pilot study. Br J Anaesth 1980;52(suppl 1):53S–9S.
- Crul JF, Booij LHDJ. First clinical experiences with Org NC 45. Br J Anaesth 1980;52(suppl 1):49S–52S.
- 7. Baird WLM, Herd D. A new neuromuscular blocking drug, Org NC 45. A pilot study in man. Br J Anaesth 1980;52(suppl 1):61S-2S.
- Buzello W, Bischoff G, Kuhls E, Nöldge G. The new non-depolarising muscle relaxant Org NC 45 in clinical anaesthesia: preliminary results. Br J Anaesth 1980;52(suppl 1):62S–4S.
- Krieg N, Crul JF, Boolj LHDJ. Relative potency of Org NC 45, pancuronium, alcuronium and tubocurarine in anaesthetized man. Br J Anaesth 1980;52:783–8.
- Watts LF, Stirt JA, Katz RL. A comparison of neuromuscular blocking effects of Norcuron and pancuronium. Anesthesiology 1981;55:A210.
- Gramstad L, Lilleaasen P, Minsaas B. Comparative study of atracurium, vecuronium (Org NC 45) and pancuronium. Br J Anaesth 1983; 55(suppl 1):95S–6S.
- Nagashima H, Yun H, Radnay PA, Duncalf D, Kaplan R, Foldes FF. Influence of anesthesia on human dose-response of Org-NC45. Anesthesiology 1980;55:A202.
- Donion JV Jr, Savarese JJ, Ali HH, Teplik RS. Human dose-response curves for neuromuscular blocking drugs: a comparison of two methods of construction and analysis. Anesthesiology 1980;53:161–6.
- Fisher DM, Fahey MR, Cronnelly R, Miller RD. Potency determination for vecuronium (ORG NC45): comparison of cumulative and single-dose techniques. Anesthesiology 1982;57:309–10.
- Ørding H, Viby Mogensen J. Dose-response curves for OR NC 45 [sic] and pancuronium. Acta Anaesthesiol Scand 1981;25(suppl 72):73.
- Swen J. Org NC 45: initial experiences. Br J Anaesth 1980;52(suppl 1):66S–7S.
- Viby-Mogensen J, Jørgensen BC, Engbaek J, Sørensen B. On Org NC 45 and halothane anaesthesia. Preliminary results. Br J Anaesth 1980;52(suppl 1):67S–9S.
- Duncalf D, Nagashima H, Hollinger I, Badola RP, Kaplan R, Foldes FF. Relaxation with Org-NC45 during enflurane anesthesia. Anesthesiology 1981;55:A203.
- Fragen RJ, Robertson EN, Booij LHDJ, Crul JF. A comparison of vecuronium and atracurium in man. Anesthesiology 1981;57:A253.
- Rupp SM, Miller RD, Gencarelli PJ. Vecuronium-induced neuromuscular blockade during enflurane, halothane and isoflurane in humans. Anesthesiology 1984;60:102–5.
- Foldes FF, Nagashima H, Boros M, Tassonyi E, Fitzal S, Agoston S. Muscular relaxation with atracurium, vecuronium and Duador under balanced anaesthesia. Br J Anaesth 1983;55(suppl 1):97S–103S.
- Bencini A, Agoston S, Ket J. Use of the human "isolated arm" preparation to indicate qualitative aspects of a new neuromuscular blocking agent, Org NC 45. Br J Anaesth 1980;52(suppl 1):43S-7S.
- Buzello W, Nöldge G. Repetitive administration of pancuronium and vecuronium (Org NC 45, Norcuron) in patients undergoing long-lasting operations. Br J Anaesth 1982;54:1151–7.
- Upton RA, Nguyen T-L, Miller RD, Castagnoli N Jr. Renal and biliary elimination of vecuronium (ORG NC 45) and pancuronium in rats. Anesth Analg (Cleve) 1982;61:313–16.
- Sohn YJ, Bencini A, Scaf AHJ, Kersten UW, Gregoretti S, Agoston S. Pharmacokinetics of vecuronium in man. Anesthesiology 1982; 57:A256.
- Fahey MR, Morris RB, Miller RD, Nguyen T-L, Upton RA. Pharmacokinetics of Org NC45 (Norcuron) in patients with and without renal failure. Br J Anaesth 1981;53:1049–53.
- Marshall IG, Gibb AJ, Durant NN. Neuromuscular and vagal blocking actions of pancuronium bromide, its metabolites, and vecuronium bromide (Org NC 45) and its potential metabolites in the anaesthetized cat. Br J Anaesth 1983;55:703–14.
- Booij LHDJ, Vree TB, Hurkmans F, Reekers-Ketting JJ, Crul JF. Pharmacokinetics and pharmacodynamics of the muscle relaxant drug Org NC-45 and each of its hydroxy metabolites in dogs. Anaesthesist 1981;30:329–33.
- Cronnelly R, Fisher DM, Miller RD, Gencarelli P, Nguyen-Gruenke L, Castagnoll N Jr. Pharmacokinetics and pharmacodynamics of vecuronium (ORG NC45) and pancuronium in anesthetized humans. Anesthesiology 1983;58:405–8.
- Miller RD, Savarese JJ. Pharmacology of muscle relaxants, their antagonists, and monitoring of neuromuscular function. In: Miller RD, ed. Anesthesia. New York: Churchill Livingstone, 1981:487–538.

- Fogdall RP, Miller RD. Neuromuscular effects of enflurane, alone and combined with d-tubocurarine, pancuronium, and succinylcholine, in man. Anesthesiology 1975;42:173–8.
 Miller RD, Eger El II, Way WL, Stevens WC, Dolan WM. Comparative
- Miller RD, Eger El II, Way WL, Stevens WC, Dolan WM. Comparative neuromuscular effects of Forane and halothane alone and in combination with d-tubocurarine in man. Anesthesiology 1971;35:38–42.
- Miller RD, Way WL, Dolan WM, Stevens WC, Eger El II. Comparative neuromuscular effects of pancuronium, gallamine, and succinylcholine during Forane and halothane anesthesia in man. Anesthesiology 1971;35:509–14.
- Foldes FF, Bencini A, Newton D. Influence of halothane and enflurane on the neuromuscular effects of Org NC 45 in man. Br J Anaesth 1980;52 (suppl 1):64S–5S.
- Miller RD, Way WL, Dolan WM, Stevens WC, Eger El II. The dependence of pancuronium- and d-tubocurarine-induced neuromuscular blockades on alveolar concentrations of halothane and Forane. Anesthesiology 1972;37:573–81.
- Fisher DM, Miller RD. Neuromuscular effects of vecuronium (ORG NC45) in infants and children during N₂O, halothane anesthesia. Anesthesiology 1983;58:519–23.
- Goudsouzian NG, Martyn JJA, Liu LMP, Gionfriddo M. Safety and efficacy of vecuronium in adolescents and children. Anesth Analg (NY) 1983;62:1083–8.
- Fisher DM, O'Keefe C, Stanski DR, Cronnelly R, Miller RD, Gregory GA. Pharmacokinetics and pharmacodynamics of d-tubocurarine in infants, children, and adults. Anesthesiology 1982;57:203–8.
- d'Hollander A, Massaux F, Nevelsteen M, Agoston S. Age-dependent dose-response relationship of Org NC 45 in anaesthetized patients. Br J Anaesth 1982;54:653–7.
- Rupp SM, Fisher DM, Miller RD, Castagnoli K. Pharmacokinetics and pharmacodynamics of vecuronium in the elderly. Anesthesiology 1983;59:A270.
- Krieg N, Hendricks HHL, Crul JF. Influence of suxamethonium on the potency of Org NC 45 in anaesthetized patients. Br J Anaesth 1981;53:259–62.
- Katz RL. Modification of the action of pancuronium by succinylcholine and halothane. Anesthesiology 1971;35:602–6.
- Walts LF, Rusin WD. The influence of succinylcholine on the duration of pancuronium neuromuscular blockade. Anesth Analg (Cleve) 1977; 56:22–5.
- Katz RL, Norman J, Seed RF, Conrad L. A comparison of the effects of suxamethonium and tubocurarine in patients in London and New York. Br J Anaesth 1969;41:1041–7.
- Walts LF, Dillon JB. Clinical studies of the interaction between dtubocurarine and succinylcholine. Anesthesiology 1969;31:39–44.
- d'Hollander AA, Agoston S, De Ville A, Cuvelier F. Clinical and pharmacological actions of a bolus injection of suxamethonium: two phenomena of distinct duration. Br J Anaesth 1983;55:131–4.
- Fisher DM, Miller RD. Interaction of succinylcholine and vecuronium during N₂O-halothane anesthesia. Anesthesiology 1983;59:A278.
- Funk DI, Crul JF, van der Pol FM. Effects of changes in acid-base balance on neuromuscular blockade produced by ORG-NC 45. Acta Anaesthesiol Scand 1980;24:119–24.
- Gencarelli PJ, Swen J, Koot HWJ, Miller RD. The effects of hypercarbia and hypocarbia on pancuronium and vecuronium neuromuscular blockades in anesthetized humans. Anesthesiology 1983;59:376– 80.
- Booij LHDJ, Edwards RP, Sohn YJ, Miller RD. Cardiovascular and neuromuscular effects of Org NC 45, pancuronium, metocurine, and dtubocurarine in dogs. Anesth Analg (Cleve) 1980;59:26–30.
- Marshall RJ, McGrath JC, Miller RD, Docherty JR, Lamar J-C. Comparison of the cardiovascular actions of Org NC 45 with those produced by other non-depolarizing neuromuscular blocking agents in experimental animals. Br J Anaesth 1980;52(suppl 1):21S-32S.
- Basta SJ, Savarese JJ, All HH et al. Vecuronium does not alter serum histamine within the clinical dose range. Anesthesiology 1983;59: A273.
- Gregoretti SM, Sohn YJ, Sia RL. Heart rate and blood pressure changes after ORG NC45 (vecuronium) and pancuronium during halothane and enflurane anesthesia. Anesthesiology 1983;56:392–5.
- halothane and enflurane anesthesia. Anesthesiology 1983;56:392–5.
 54. Engbaek J, Ørding H, Sørensen B, Viby-Mogensen J. Cardiac effects of vecuronium and pancuronium during halothane anaesthesia. Br J Anaesth 1983;55:501–5.
- Morris RB, Cahalan MK, Miller RD, Wilkinson PL, Quasha AL, Robinson SL. The cardiovascular effects of vecuronium (ORG NC45) and pancuronium in patients undergoing coronary artery bypass grafting. Anesthesiology 1983;58:438–40.
- Gencarelli PJ, Roizen MF, Miller RD, Joyce J, Hunt TK, Tyrrell BJ. ORG NC45 (Nocuron'") and pheochromocytoma: a report of three cases. Anesthesiology 1981;55:690–3.
- Gencarelli PJ, Miller RD. Antagonism of Org NC45 (vecuronium) and pancuronium neuromuscular blockade by neostigmine. Br J Anaesth 1982;54:53–6.

- Baird WLM, Bowman WC, Kerr WJ. Some actions of Org.NC 45 and of edrophonium in the anaesthetized cat and in man. Br J Anaesth 1982;54:375–85.
- Salmenperä M, Peltola K, Takkunen O, Heinonen J. Cardiovascular effects of pancuronium and vecuronium during high-dose fentanyl anesthesia. Anesth Analg (NY) 1983;62:1059–64.
- Buzello W, Schluermann D, Schindler M, Spillner F. Hypothermic cardiopulmonary bypass and neuromuscular blockade by pancuronium and vecuronium. Anesthesiology (in press)
- Baraka A, Nouelhed R, Sinno H, Wakid N, Agoston S. Succinylcholine-vecuronium (Org NC 45) sequence for cesarean section. Anesth Analg (NY) 1983;62:909–13.
- Dailey PA, Fisher DM, Shnider SM et al. Pharmacokinetics, placental transfer, and neonatal effects of vecuronium and pancuronium administered during cesarean section. Anesthesiology (in press)
- Demetriou M, Depoix J-P, Diakite B, Fromentin M, Duvaldestin P. Placental transfer of Org NC 45 in women undergoing caesarean section. Br J Anaesth 1982;54:643–5.
- Lebrault C, Berger JL, d'Hollander AA, Gomeni R, Henzel D, Duvaldestin P. Pharmacokinetics and pharmacodynamics of vecuronium (ORG NC45) in patients with cirrhosis. Anesthesiology (accepted for publication)
- Duvaldestin P, Henzel D. Binding of tubocurarine, fazadinium, pancuronium and Org NC 45 to serum proteins in norman man and in patients with cirrhosis. Br J Anaesth 1982;54:513–16.

Commentaries

Commentary 1

The most unique property of vecuronium that anesthesiologists should find attractive is its lack of cardiovascular effect. Vecuronium is the first nondepolarizing neuromuscular blocking drug introduced into clinical practice that has no cardiovascular effect within the entire clinical dose range. This fact has been amply demonstrated in many clinical studies. For this reason, vecuronium would seem to be especially indicated in patients with severe cardiac disorders, such as severe congestive failure, cardiogenic shock, etc. Another indication might be in conditions of severe hypovolemia where any vasodilator property might precipitate hypotension or shock. The drug is not ideal for all such situations, however. For example, many patients undergoing cardiac surgery are receiving large doses of βadrenergic blocking drugs and/or calcium channel blockers. These individuals are commonly anesthetized with large doses of fentanyl, which causes bradycardia. In these situations where vecuronium is used as the neuromuscular blocking drug, narcotic-induced bradycardia is unopposed and may require treatment with an anticholinergic.

Another important area where vecuronium represents an advance with respect to currently available drugs is renal failure. It is unique among nondepolarizers in requiring primarily biliary rather than renal clearance.

In general, the intermediate duration of action of vecuronium (between those of succinylcholine and pancuronium) and its relatively rapid recovery pattern, will make it useful for shorter operations (e.g., two hours or less). Many anesthesiologists may find the somewhat faster onset of action (versus pancuronium, metocurine or d-tubocurarine) convenient for use to facilitate tracheal intubation.

Vecuronium will probably not "replace" any current drug. Both vecuronium and atracurium, the other intermediate-duration relaxant recently introduced, will add to the anesthesiologist's options for provision of surgical relaxation and find their own places in the practice of individual